The influence of the SCM structure parameters on the engine vibration and optimization the engine power

Dingao Yan¹, Vanliem Nguyen²

School of Mechanical and Electrical Engineering, Hubei Polytechnic University, Huangshi, 435003, China Hubei Key Laboratory of Intelligent Conveying Technology and Device, Hubei Polytechnic University, Huangshi, 435003, China

²Corresponding author

E-mail: 1648310145@qq.com, 2xuanliem712@gmail.com

Received 9 December 2020; accepted 10 January 2021 DOI https://doi.org/10.21595/jmeacs.2021.21868



Copyright © 2021 Dingao Yan, et al. This is an open access article distributed under the Creative Commons Attribution License, which permits unrestricted use, distribution, and reproduction in any medium, provided the original work is properly cited.

Abstract. In this paper, based on the slider-crank-mechanism (SCM) dynamics model, the dynamic parameters of the engine including the eccentricity (e) between crankshaft centre and cylinder centre of the SCM, the length and radius of the connecting rod and crankshaft, and engine speed are researched on the engine vibration and power, respectively. The dynamic parameters are then optimized based on the multi-objective genetic algorithm developed in MATLAB software to improve the vibration and power of the engine. Both the values of the maximum friction force and maximum torque are chosen as the objective functions. The research results show that the length of the connecting rod (L), radius of the crankshaft (R), eccentricity e, and engine speed (R) significantly affect the vibration and power of the engine. With the optimized dynamic parameters of L = 136 mm, R = 45 mm, e = 14 mm, and e = 1850 rpm, the amplitude of oscillation of piston acceleration and the maximum friction force are reduced by 36.3 % and 12.5 % while the maximum torque is increased by 18.6 % in comparison without optimization. Therefore, the vibration and power of the engine are improved.

Keywords: SCM structure parameters, engine vibration and power, optimization of power.

1. Introduction

Nowadays, reducing engine size, increasing engine power, and reducing fuel are among the main concerns of internal combustion engine manufacturers [1]. In order to enhance the power of internal combustion engine, the influence of the combustion chamber pressure, engine cooling system, as well as combustion mixture composition had been researched [2, 3]. Besides, intelligent fuel injection systems, variable valve timing, and engine turbochargers were developed and applied to increase the power of the internal combustion engine [4]. The scholars reported that the efficiency of the fuel economy and improvement of the engine power were obvious. However, the levels of the vibration, noise, as well as friction power loss of the internal combustion engine were still high [5, 6]. This is also due in part to the effect of the piston skirt and washers against the cylinder borehole during the movement and relative movement of the slider crank mechanism (SCM) [7-9].

To reduce the level of the engine vibration and enhance the engine power, the horizontal impact forces between the cylinder bore and piston are researched based on the model of the SCM and the design parameters of the engine [10, 11]. Additionally, the research of the lubrication and friction problems of the piston-cylinder surfaces, crankshaft bearings, and crankpin bearings to decrease their friction power loss were also performed [12]. Thus, the friction power loss was significantly reduced. However, the studies also noted that the dynamic loads impacting on the piston and SCM strongly affected on the increase of the vibration and friction. A optimal design of the crankpin bearing surfaces were then researched to reduce the friction power loss based on the multi-objective genetic algorithm [13, 14]. However, the studies are only interested in reducing the engine friction, the effect of the vibration has not been considered yet. Therefore, the optimization of the design parameters of the SCM may decrease the horizontal impact force to

improve the vibration and friction of the engine.

In order to enhance the engine power and decrease the engine vibration, based on the SCM dynamics model, the influence of the structure parameters of the SCM such as the eccentricity between crankshaft centre and cylinder centre, length and radius of the connecting rod is evaluated. Their parameters are then optimized based on a multi-objective genetic algorithm developed in MATLAB software. The reduction of the maximum friction force and increase of the maximum engine torque are the objective functions of this study.

2. The dynamics model of the SCM

To estimate the influence of the SCM structure parameters on the engine vibration and optimization the engine power, the model of SCM with two cases of the eccentricities of e=0and e > 0 have been illustrated for simulating and evaluating the results, as provide in Fig. 1, where, R, L, and ω are the radius of the crankshaft, the length of the connecting rod, and the angular velocity of the crankshaft, respectively.

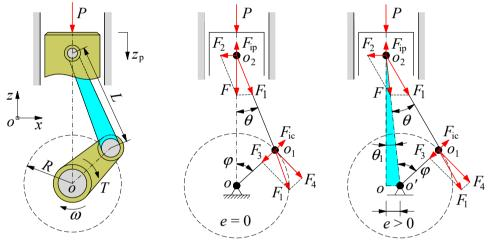


Fig. 1. The SCM dynamics model with different eccentricities

Based on the model of the SCM dynamics in Fig. 1, the vibration and force equations of the SCM are then calculated by:

- Under the impact of the combustion gas pressure (P) on the piston peak, the displacement (z_n) and acceleration (a_n) equations of the piston in the z direction are given by:

$$\begin{cases} z_p = r + l - l\cos\theta - r\cos\varphi, & e = 0, \\ z_p = (l + r)\cos\theta_1 - l\cos(\theta + \theta_1) - r\cos(\varphi - \theta_1), & e > 0, \end{cases}$$

$$\begin{cases} a_p = \omega^2(l\cos\theta + r\cos\varphi), & e = 0, \end{cases}$$
(1)

$$\begin{cases} a_p = \omega^2 (l\cos\theta + r\cos\varphi), & e = 0, \\ a_p = \omega^2 [l\cos(\theta + \theta_1) + r\cos(\varphi - \theta_1)], & e > 0. \end{cases}$$
 (2)

– The inertial force (F_{iv}) of the mass of the piston-small rod end, the centrifugal inertial force (F_{ic}) of the big rod end of the connecting rod, the impacting forces of F, $F_{1,2,3,4}$ of the piston affect on the connecting rod, cylinder, crankpin bearing are computed as follows:

$$\begin{cases} \begin{cases} P = p \times \pi R^{2}, & F = P + F_{ip}, & F_{1} = \frac{F}{\cos \theta}, & F_{2} = F \tan \theta, \\ F_{ip} = -m\omega^{2}(l\cos \theta + r\cos \varphi), & F_{4} = F_{1}\sin(\varphi + \theta), \end{cases} & e = 0, \\ \begin{cases} F = \frac{(P + F_{ip})}{\cos \theta_{1}}, & F_{1} = \frac{F \sin \theta_{1}}{\sin(\theta + \theta_{1})}, & F_{2} = F \frac{\sin \theta}{\sin(\theta + \theta_{1})}, \\ F_{ip} = -m\omega^{2}[l\cos(\theta + \theta_{1}) + r\cos(\varphi - \theta_{1})], & F_{4} = F_{1}\sin(\varphi + \theta), \end{cases} \end{cases}$$
(3)

Based on the dynamic equations in Eq. (3) with two different cases of the e, the friction force of the piston-cylinder (F_f) and the torque of the engine (T) of the engine have been written by:

$$\begin{cases} \begin{cases} F_{\rm f} = \mu \times F_2 = \mu[p\pi R^2 - m\omega^2(l\cos\theta + r\cos\varphi)]\tan\theta, \\ T = r \times F_4 = r \times [p\pi R^2 - m\omega^2(l\cos\theta + r\cos\varphi)] \frac{\sin(\varphi + \theta)}{\cos\theta}, \\ \end{cases} & e = 0, \\ \begin{cases} F_{\rm f} = \mu \frac{p\pi R^2 - m\omega^2[l\cos(\theta + \theta_1) + r\cos(\varphi - \theta_1)]}{\cos\theta_1} \frac{\sin\theta}{\sin(\theta + \theta_1)}, \\ T = r \frac{p\pi R^2 - m\omega^2[l\cos(\theta + \theta_1) + r\cos(\varphi - \theta_1)]}{\cos\theta_1} \frac{\sin\theta_1\sin(\varphi + \theta)}{\sin(\theta + \theta_1)}, \end{cases} & e > 0, \end{cases}$$

where, the friction coefficient between the piston and cylinder is defined by μ .

In the existing studies of Nguyen et al. showed that the value of μ is a range of from 0.001 to 0.0015 [12, 14]. Therefore, in this study, the value of $\mu = 0.001$ is used for evaluating the friction power loss of the engine; and the piston's acceleration, friction force, and torque of the engine (a_p, F_f, T) are the objective functions for analyzing the vibration and improving the engine power.

3. Simulation and result analysis

Based on the SCM parameters in Table 1 and the pressure of the engine in Fig. 2, the effect of the L, n_e , R, and e on the vibration and power of the engine is simulated and analyzed, respectively.

Table 1. The SCM operation parameters [1] Parameters Values Parameters Values L / mm129.5 m_{br} / kg 0.250 R / mm40 0.001 0.264 R / mm25 m_n / kg 0.45 0-720 m/kg φ / o

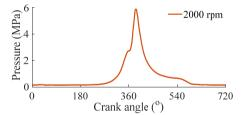


Fig. 2. The combustion gas pressure [14]

3.1. Influence of the L

The different length values [0.8, 1.0, 1.2]×L of the connecting rod under the case of the e = 0 and $n_e = 2000$ rpm are simulated, and the simulation results are shown in Fig. 3.

The result in Fig. 3(a) (b), and (d) shows that the displacement (z_p) and acceleration (a_p) of the piston, and the engine torque affect on the engine's vibration and torque are very small under the various values of L. However, the friction force between piston and cylinder in Fig. 3(c) significantly affect the power friction loss, especially at $0.8 \times L$. Therefore, the length of the connecting rod should be chosen by $\{1.0 \text{ to } 1.2\} \times L$ to improve the engine power.

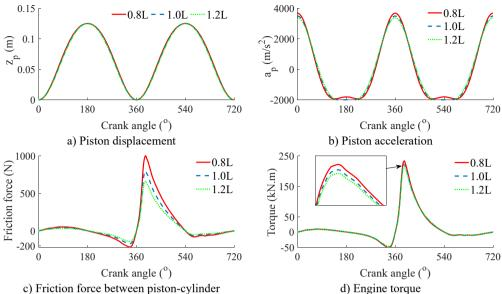


Fig. 3. Influence of the L with e = 0 on the vibration and power of the engine

3.2. Influence of the n_e

The different speeds of the engine [1000, 2000, 4000]× n_e of the connecting rod under the case of the e=0 are also simulated and analyzed. The simulation results are given in Fig. 4.

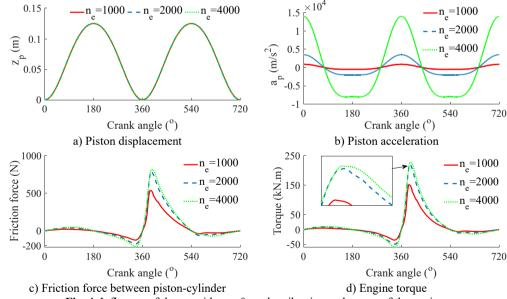


Fig. 4. Influence of the n_e with e = 0 on the vibration and power of the engine

The result in Fig. 4(a) of the piston's displacement is not affected by the engine speeds. However, the piston's acceleration, the friction force, and engine torque are strongly influenced by the engine speed, as seen in Figs. 4(b) (c), and (d). When increasing the engine speed at $n_e = 4000$ rpm, the engine torque is significantly increased, however, both the piston acceleration and the power friction loss are also strongly increased and vice versa with $n_e = 1000$ rpm. At the

engine speed $n_e = 2000$ rpm, the piston's acceleration is small, but the engine's torque is high. Therefore, the engine's vibration and power are significantly improved at this speed. This is also the reason that the vehicle's engines should operate at this speed. To improve the engine's vibration and power, the engine speed at $\{1500 \text{ to } 2500\} \times n_e \text{ should be used.}$

3.3. Influence of the R

The different values of the radius of the crankshaft [0.8, 1.0, 1.2] $\times R$ under the case of the e = 0 and $n_e = 2000$ rpm are also simulated, and the simulation results are shown in Fig. 5.

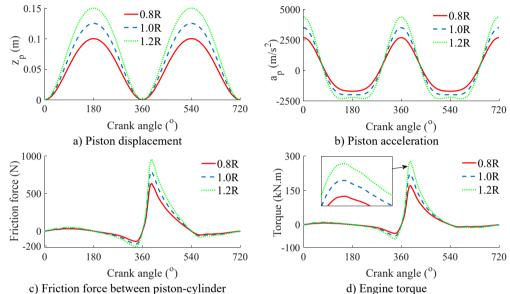


Fig. 5. Influence of the R with e = 0 on the vibration and power of the engine

All the results in Fig. 5 show that the piston's displacement, piston's acceleration, friction force, and torque of the engine are significantly increased with the increase of the R and vice versa. Therefore, if the engine's vibration is improved then the engine power is reduced. On the contrary, if the engine power is increased then the engine's vibration is also increased. It is to satisfy both the conditions of the reduction of the vibration and increase the power of the engine. To enhance the engine power and improve the engine vibration, the value of R should be chosen by $\{1.0 \text{ to } 1.2\} \times R$.

3.4. Influence of the eccentricity e

The different values of the e from $[0, 0.01, 0.02] \times e$ at $n_e = 2000$ rpm are also simulated, and the simulation results are shown in Fig. 6.

The result in Fig. 6(a) shows that the piston's displacement is insignificantly affected by the e, however, the results in Figs. 6(b), (c), and (c) indicate that the piston's acceleration, the friction force and the torque of the engine are remarkably affected by the e. All their values are increased by the increase of the e and vice versa. Therefore, the improvement of the engine's vibration and power is depended the change value of the e. To enhance the engine power, a range of the e from $\{0.0 \text{ to } 0.02\} \times e$ should be also chosen.

Based on the above analysis results, to improve the engine power and reduce the engine vibration, the parameters of the SCM including $\{1.0 \text{ to } 1.2\} \times L$, $\{1500 \text{ to } 2500\} \times n_e$, $\{1.0 \text{ to } 1.2\} \times R$, and $\{0.0 \text{ to } 0.02\} \times e$ need to optimize.

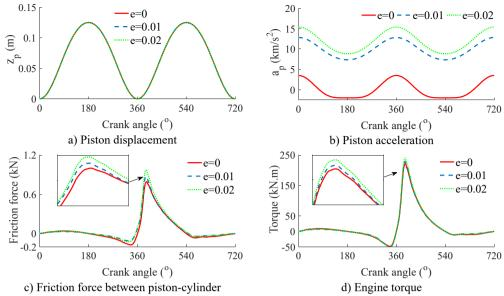


Fig. 6. Influence of the R with e = 0 on the vibration and power of the engine

4. Optimization of the SCM parameters

4.1. Application of the genetic algorithm (GA) for the optimization of SCM parameters

The GA is a multi-optimization method via the natural selection, and it is defined as finding the Maximum or Minimum functions of one or more goals. Thus, the GA is simply described by the mathematical method as follows [15, 16]:

Find the vector $a = [a_1, a_2, ..., a_n]^T$ for the optimization of the function G(a):

$$G(a) = [g_1(a), g_2(a), \dots, g_n(a)]^T.$$
(5)

Subject to $g_i(a) \le 0$, i = 1, 2, ..., p, $h_j(a) = 0$, j = 1, 2, ..., q, where, G(a) is the vector of the study goals, and G(a) must be obtained the Maximum or Minimum values. p and q are the boundary conditions of the optimal regions.

The GA structure has been defined by the steps of "encoding, population initialization, fitness evaluation, parent selection, genetic operations (crossover and mutate), and termination criterion". Therefore, a flowchart of the GA program for the optimization of the vehicle dynamic parameters is plotted in Fig. 7.

The goal of this study to apply the GA is to optimize the parameters $\{L, R, e, \text{ and } n_e\}$ of the SCM dynamics system to reach the minimum values of the piston acceleration vibration and friction force between piston-cylinder, and the maximum value of the engine torque via the SCM dynamics model and the GA model in Figs. 1 and 7. The fitness functions of this study goal are defined as follows [17]:

$$\begin{cases}
J_1 = \max\{MaxT\}, \\
J_2 = \min\{MaxF_f\}.
\end{cases}$$
(6)

Based on a program of the GA, the initial population size is established by 200, the process of genetic operations is 1000 generations, and the crossover probability and mutation probability are 0.95 and 0.05. In the optimal process of the GA, the higher value of J_1 and lower value of J_2 obtained by the GA mean that the obtained results of the parameters are the better.

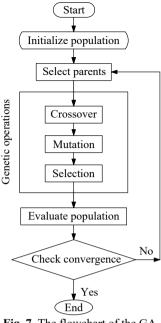


Fig. 7. The flowchart of the GA

Table 2. The optimal region and boundary condition of the SCM dynamic parameters for the GA

The optimal region of the dynamic parameters					
$L' = \{1.0 \text{ to } 1.2\} \times L$					
$R' = \{1.0 \text{ to } 1.2\} \times R$					
$e' = \{0.0 \text{ to } 0.02\} \times e$					
$n'_e = \{1500 \text{ to } 2500\} \times n_e$					
The boundary conditions of the GA					
$129.5 \le L' \le 155.4 \text{ (mm)}$					
$40 \le R' \le 48 \text{ (mm)}$					
$0 \le e' \le 20 \text{ (mm)}$					
$1000 \le n'_e \le 6000 \text{ (rpm)}$					

4.2. Optimal results and discussions

To find the optimal parameters of the SCM, based on the above analysis results, an optimal range of the SCM dynamic parameters proposed to improve the vibration and power of the engine in Table 2 are used to limit the boundary conditions of the GA. The GA is then performed to find the optimal values of J_1 and J_2 in 1000 generations.

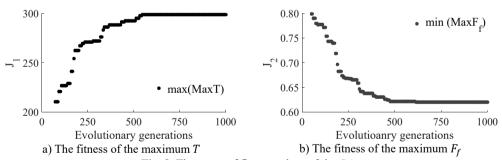


Fig. 8. The curve of fitness values of the GA

The results of the optimal running process of the J_1 and J_2 are shown in Fig. 8. The results show that the maximum fitness value of J_1 and the minimum fitness value of J_2 are reached from the value 660 of evolutionary generation to the end. Thus, the optimization of the individuals is also obtained at the value 660 of generation. By decoding, the optimized values of the SCM dynamics parameters are presented in Table 3. The optimal values of L=136 mm, R=45 mm, e=14 mm, and $n_e=1850$ at the generation of 660 are then simulated to evaluate the optimal performance for the improvement of the vibration and power of the engine. The simulation results are indicated in Fig. 9.

Table 3. The optimal results of the SCM structure parameters					
Generation	L' (mm)	R' (mm)	e' (mm)	n'_e (rpm)	
0	129.5	40	0	2000	
1	145	46	18	5684	
2	134	47	13	1445	
3	155	42	11	3421	
4	125	45	12	2885	
5	130	43	10	2312	
505	133	44	11	1965	
600	134	45	12	1891	
650	136	44	14	1852	
660	136	45	14	1850	
665	136	45	14	1850	
700	136	45	14	1850	
			•••		
1000	136	45	14	1850	

Table 3. The optimal results of the SCM structure parameters

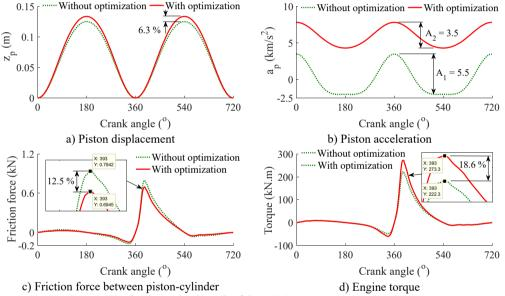


Fig. 9. The optimal result of the SCM structure parameters

The results show that the amplitude of oscillation of piston acceleration and the maximum friction force with the SCM's parameter optimized are reduced by 36.3 % and 12.5 % while the maximum torque is increased by 18.6 % in comparison without optimization. Therefore, the vibration and power of the engine are remarkably improved.

5. Conclusions

The dynamic parameters of the SCM strongly affect on the engine's vibration and power. To improve the engine power and reduce the engine vibration, the parameters of the SCM including $\{1.0 \text{ to } 1.2\} \times L$, $\{1500 \text{ to } 2500\} \times n_e$, $\{1.0 \text{ to } 1.2\} \times R$, and $\{0.0 \text{ to } 0.02\} \times e$ should be concerned in the design process of the engine structure.

After the optimization of the dynamic parameters of the SCM by using the GA, the vibration amplitude of the piston's acceleration and the maximum friction force are reduced by 36.3 % and 12.5 %, concurrently the maximum torque is increased by 18.6 % in comparison without

optimization. Consequently, the vibration and power of the engine are improved.

Acknowledgements

This research was supported by Open Fund Project of Hubei Key Laboratory of Intelligent Transportation Technology and Device, Hubei Polytechnic University, China (No. 2020XY105) and Talent Introduction Fund Project of Hubei Polytechnic University (No. 19XJK17R).

References

- [1] Hua W., Nguyen V., Chen H., et al. A sensitivity analysis of SCM dynamic parameters on improving the engine vibration and power. Vibroengineering Procedia, Vol. 36, 2021.
- [2] Choi Y. H., Lee J. T., Jang J. W., Park S. W. Effects of fuel-injection systems on particle emission characteristics of gasoline vehicles. Atmospheric Environment, Vol. 217, 2019, p. 1-7.
- [3] Arya K. H., Soheil R., et al. An intelligent cooling system and control model for improved engine thermal management. Applied Thermal Engineering, Vol. 128, 2018, p. 253-263.
- [4] Chiong M. S., Rajoo S., et al. Engine turbocharger performance prediction: one-dimensional modeling of a twin entry turbine. Energy Conversion and Management, Vol. 57, 2012, p. 68-78.
- [5] Cho S. H., Ahn S. T., Kim Y. H. A simple model to estimate the impact force induced by piston slap. Journal of Sound and Vibration, Vol. 255, 2002, p. 229-242.
- [6] Tung S. C., McMillan M. L. Automotive tribology overview of current advances and challenges for the future. Tribology International, Vol. 37, 2004, p. 517-536.
- [7] Meng X., Ning L., Xie Y., Wong V. W. Effects of the connecting-rod-related design parameters on the piston dynamics and the skirt-liner lubrication. Proceedings of the Institution of Mechanical Engineers, Part D: Journal of Automobile Engineering, Vol. 227, Issue 6, 2012, p. 885-898.
- [8] Zhao B., Dai X. D., Zhang Z. N., Xie Y. B. A new numerical method for piston dynamics and lubrication analysis. Tribology International, Vol. 94, 2016, p. 395-408.
- [9] He Z. P., Gong W. Q., et al. NVH and reliability analyses of the engine with different interaction models between the crankshaft and bearing. Applied Acoustics, Vol. 101, 2016, p. 185-200.
- [10] Guzzomi A. L., Hesterman D. C., Stone B. J. Variable inertia effects of an engine including piston friction and a crank or gudgeon pin offset. Journal of Automobile Engineering, Vol. 222, 2008, p. 397-414.
- [11] Mansouri S. H., Wong V. W. Effects of piston design parameters on piston secondary motion and skirt-liner friction. Proceedings of the Institution of Mechanical Engineers, Part J: Journal of Engineering Tribology, Vol. 219, 2005, p. 435-449.
- [12] Wu Z., Nguyen V., et al. Design and optimization of textures on the surface of crankpin bearing to improve lubrication efficiency and friction power loss (LE-FPL) of engine. Proceedings of the Institution of Mechanical Engineers, Part J: Journal of Engineering Tribology, Vol. 2020, 2020, https://doi.org/10.1177/1350650120942009.
- [13] Jiao R., Nguyen V., et al. Optimal design of micro-dimples on crankpin bearing surface for ameliorating engine's lubrication and friction. Industrial Lubrication and Tribology, Vol. 73, 2020, p. 1-7.
- [14] Nguyen V., Wu Z., Le V. Optimization of crankpin bearing lubrication under dynamic loading considering effect of micro asperity contact. Industrial Lubrication and Tribology, Vol. 72, 2020, p. 1173-1179.
- [15] Nguyen V., Jiao R., Zhang J. Control performance of damping and air spring of heavy truck air suspension system with optimal fuzzy control. SAE International Journal of Vehicle Dynamics, Stability, and NVH, Vol. 4, 2020, p. 179-194.
- [16] Nguyen V., Jian R., et al. Performance analysis of semi-active hydraulic system of the off-road vibratory roller cab using optimal fuzzy-PID control. Journal of Central South University, Vol. 35, 2019, p. 399-407.
- [17] Nguyen V., Zhang J., Yang X. Low-frequency performance analysis of semi-active cab's hydraulic mounts of an off-road vibratory roller. Shock and Vibration, Vol. 2019, 2019, p. 1-15.



Dingao Yan is the student at School of Mechanical and Electrical Engineering, Hubei Polytechnic University, Huangshi City, China. His current research interests include Vehicle dynamics and control vibration.



Vanliem Nguyen received Ph.D. degree in School of Mechanical Engineering, Southeast University, Nanjing, China, in 2018. His current research interests include Vehicle dynamics, Vibration and Optimization control, Lubrication and tribology.